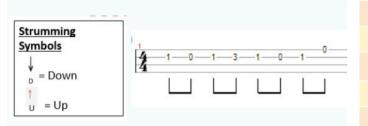
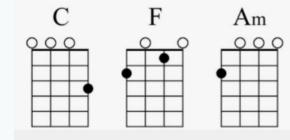
## Grange Park Primary School Year 4 Autumn 1 Music

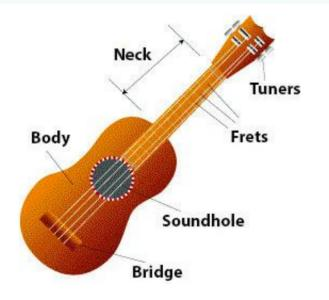
## Whole class instrument learning - ukulele

## Key chords, tab and strumming symbols





The ukulele originated in Portugal but was introduced to Hawaiian islands in 1879 and it became known as a Hawaiian instrument.



Key Skills
Hold the ukulele correctly.
Pluck the strings using fingers and thumb.
Read basic tablature - numbers on the frets.
Read chords and know where to place fingers.
Know the names of the strings.
Read basic strumming patterns.



## Popular songs to listen to with ukulele

Somewhere over the rainbow - Israel 'IZ' Kamakawiwo'ole

Hey Soul Sister - Train

Can't help falling in love with you - Twenty one pilots (Elvis cover)

Here comes the Sun - The Beatles

Key Vocabulary		
ukulele	A small four stringed instrument similar to a guitar.	
neck	The long thin part of the ukulele.	
tuning pegs	Twisting these will make the string tighter or slacker and tune them correctly.	
body	The largest part of the ukulele with a hole.	
sound hole	The hole where the sound echoes and makes the sound longer.	
fret	The lines on the neck.	
bridge	The strings run from the bridge to the tuning pegs.	
chord	A chord can be strummed using all four strings and changing the positions of the fingers on the frets.	
plectrum	A small piece of plastic to strum the ukulele.	
tab	A way to write ukulele and guitar music.	
major	A kind of chord: C major, F major - Cm Fm.	
minor	A kind of chord which can sound sadder than a major chord: A minor - Am.	



