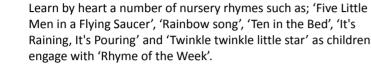
# **Nursery Autumn 2: Look Around**

#### **Curriculum connections**





### English



Begin to ask and answer questions about books such as 'Brown Bear, Brown Bear, What do you see?'...I see a..

Repeat words and phrases to help explain what has happened in a story such as 'I see a red bird looking at me'.


Look at simple picture books to learn new vocabulary 'You Choose'

Explore and hear different voice sounds.

Continue to recognise own name in the environment: writing name cards, book bag, lockers, self registration, snack table. Build a rich vocabulary by listening to a variety of books including information text linked to the world and special events such as 'Anti-bullying Week 'and 'Road Safety Week'.

Begin to draw simple representations of people or objects. Begin to copy own name at self registration.

Continue to write in a wide range of ways outside and in the class: clipboards, chalkboards, easel, vertical writing, ground.





#### Maths

Identify representations of 1 and 2.

Count how many and make own collections of 1 and 2 objects. Count up to two objects in different arrangements by touching each object as they count.

Recognise that the final number they say is the quantity in a set. Subitise to find how many in collections of 1 and 2 objects.

Match number names we say to numerals and quantities up to 2.

Use mark making to represent 1 and 2.

Begin to show 'finger numbers' to 2.

Represent 1 and 2 on a 5s frame.

Copy, continue and create own patterns.

Say the pattern out loud e.g. 'blue, red, yellow, blue, red...'

Begin to compare objects according to their size 'big, little, small, large' and more specific language 'tall, long, short'.

Talk about basic 2D shape: circle, semi-circle (1, 2 sides).

Listen to stories and sing number songs that count on and back.

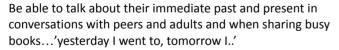
Begin to recite numbers to 5.

Match and sort objects e.g.socks

Be challenged to 'dig deeper' and show what has been learnt in a variety of contexts and situations in different areas.



## **Understanding the World**



Make connections about past and present as they learn the days of the week..'today is., yesterday was, tomorrow will be'.

Develop positive attitudes about the differences between people 'Diwali. Christmas'

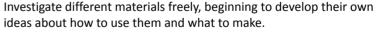
Observe the changing of weather and seasons, days and months of the year through a daily morning routine.

Explore how things work: wheels, cogs, locks and keys.
Explore collections of materials with similar and/or different properties: bark, leaves, seeds, rocks, pebbles, shells.
Talk about changes such as 'melting ice/snow, freezing water.



### **Expressive Art and Design**

Explore colour and colour mixing: flick/marble painting for fireworks/Diwali.



Represent cultural experiences through art with a focus on colour and pattern and be introduced to the artist Claude Monet's 'Winter Trees'. Explore seasonal changes through the use of natural materials such as sticks, leaves, conkers, acorns, pine cones, ice cube painting. Continue to learn a collection of popular songs and nursery rhymes. Begin to remember and sing an entire song to retell 'Brown Bear'. Sing in a group for the EYFS Nativity.

Create dance moves to music for the Nativity and Brown Bear. Explore the different sounds that instruments make e.g. rain shaker. Take part in simple pretend play.

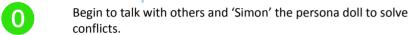


# **Nursery Autumn 2: Look Around**

#### Curriculum connections



## Personal, Social and Emotional Development



Become more aware of own abilities: what they can do and are still learning to do and share these in circle time.

Show an increasing desire to be independent: dressing, using the toilet, tooth brushing.

Begin to develop their sense of responsibility and community 'Road Safety' and 'Anti-Bullying'.

Develop an increased awareness of class routines and boundaries:

Choose it, use it, put it away, Four and no more, Two hands, two things.

Begin to understand how others might be feeling.

Learn to play cooperatively with others, turn taking, sharing and understanding rules of play.

Celebrate our differences through 'Jigsaw' and circle times.



Develop movement skills such as rolling, hopping and running, and show an awareness of others in space.

Begin to collaborate with others to manage large items such as resource boxes at tidy up time and construction blocks.

Demonstrate more control when using jugs for tipping and pouring (rolling snack).

Begin to use a comfortable grip with some control when holding pens and pencils.

Demonstrate increasing strength in hands and fingers for manipulating tools (pegs, tweezers and scissors).

Complete some dressing, undressing tasks independently: coat, shoes, after using the toilet.



Develop their ability to pay attention to more than one thing at a time. Listen to daily storytime and begin to remember much of what happens.

Begin to understand a question or instruction that has two parts such as 'Get your bag and sit on a star'.

Learn some simple performance songs (Nativity). Name some of the days of the week.

Begin to take turns in conversation with an adult or peer: busy books.

Talk about people and objects that are special to them: busy book,

family photos, Come Learn with Me, home learning.

Talk about family celebrations and family culture such as Diwali, Fireworks and Christmas.

Begin to use talk to organise themselves and their play.



# Spiritual, Moral, Social and Cultural Development

WC 30 Oct: Fireworks Night/Diwali WC 2 Nov: Come Learn with Me

WC 6 Nov: Diwali

WC 6 Nov: Road Safety Week

WC 6 Nov :Armistice/Remembrance Day

WC 13 Nov: Anti Bullying Week WC 13 Nov: Children in Need WC 4 Dec :Talents, interests and

inspirations

WC 18 Dec: Christmas Concert

